

### Introduction

Renowned for its pioneering track record, AmbiRad, Europe's leading supplier of radiant tube heating systems, has yet again raised the industry standard in terms of innovation and technical performance.

The range of high efficiency Vision radiant tube heaters delivers exceptional performance in terms of efficiency and the potential to reduce energy costs.

The foundation of this development is a high efficiency advanced burner.



### **Features**

### New advanced burner technology

- Choice of burner ratings from 15 to 50kW depending on model type
- · All units are CE approved
- NO<sub>X</sub> emissions as low as 52ppm on certain models – 40% lower than standard radiant heater
- Combustion occurs entirely within the firing tube. Not only does this reduce the size and weight of the traditional burner control housing but it also helps to reduce noise levels (as quiet as 47 dB(A) 3m free field)
- New slim-line burner head provides a long evenly distributed flame that dramatically improves temperature distribution along the entire length of the heater, delivering a more even floor coverage
- The inclusion of a recuperative heat exchanger on VSX models (patent P308150GB), mounted adjacent to the burner housing, significantly increases thermal efficiencies up to 90% and enhances radiant efficiency above 60%

# **Model Range**

There are two Vision ranges:

- The standard VS range, which is available in U tube, single linear and double linear models, can be mounted in linear or U tube herringbone configurations
- The high efficiency VSX range, with recuperative heat exchanger, is available as a U tube model

VSA models are available on request (aluminised reflectors with no end caps).

All models can be roof or wall mounted.



## **Benefits**

### Easy to install and maintain

- On forced gas burner models all electrical wiring is contained at one end of the product, which is particularly time saving when installing single linear (VSLF) heater models
- All units require straightforward annual maintenance

# Optimum economy and fuel savings

- The elimination of both distribution and standby losses coupled with high operational efficiencies at the point of use enable fuel savings of up to 65% compared with conventional heating systems
- Excellent radiant performance. More of the available heat generated is distributed to floor level thereby improving efficiency and reducing energy consumption
- High efficiency VSX and herringbone configurations are included on the Government's Energy Technology List and may be eligible for Enhanced Capital Allowances (ECA)



# Additional control at the touch of a button

All models are compatible with AmbiRad 'SmartCom<sup>3</sup>' control systems. SmartCom<sup>3</sup> units incorporate a host of features such as self-learning optimised start-up to ensure increased comfort and energy savings.







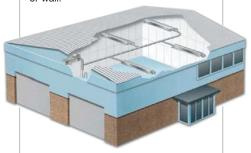
Radiant black bulb sensor

(Please refer to separate leaflet 'SmartCom<sup>3</sup> Energy Management Control' for full details.)



## Herringbone configuration

Herringbone systems are specifically designed to suit individual building requirements; they can incorporate up to ten U tube or linear heaters on one exhaust manifold. The exhaust manifold may be terminated through the roof or wall.



The particular benefits of herringbone systems are:

- · Optimised energy efficiencies
- All units share a common internal flue thereby raising efficiency within the building
- Uniform heat distribution within the space being heated
- Improved aesthetics and minimal risk of water ingress – only one penetration of the building is required to enable the products of combustion to be expelled
- Universal application they are ideal for both new build and older premises (in particular where penetration of an asbestos roof is an issue)
- Listed on Energy Technology List

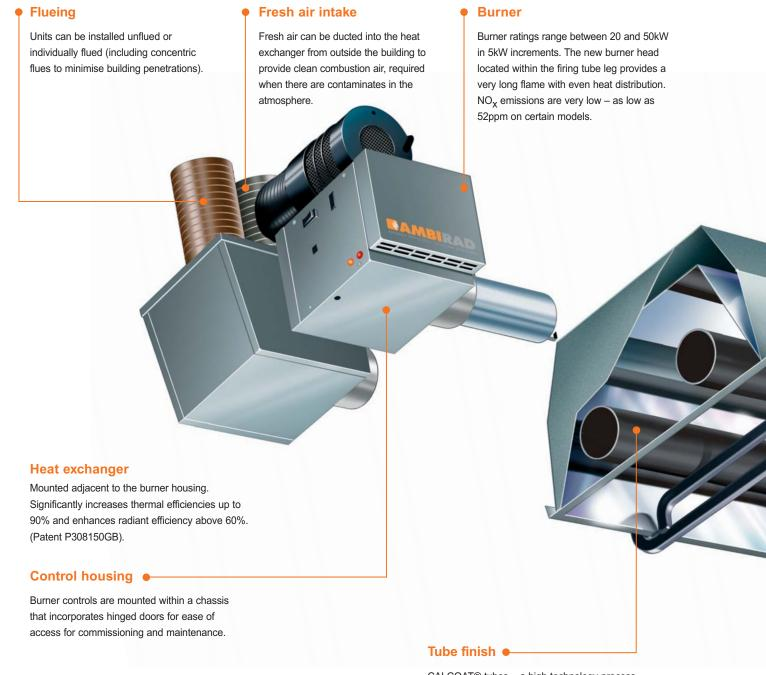


# **Vision**

# RADIANT TUBE HEATING SYSTEMS

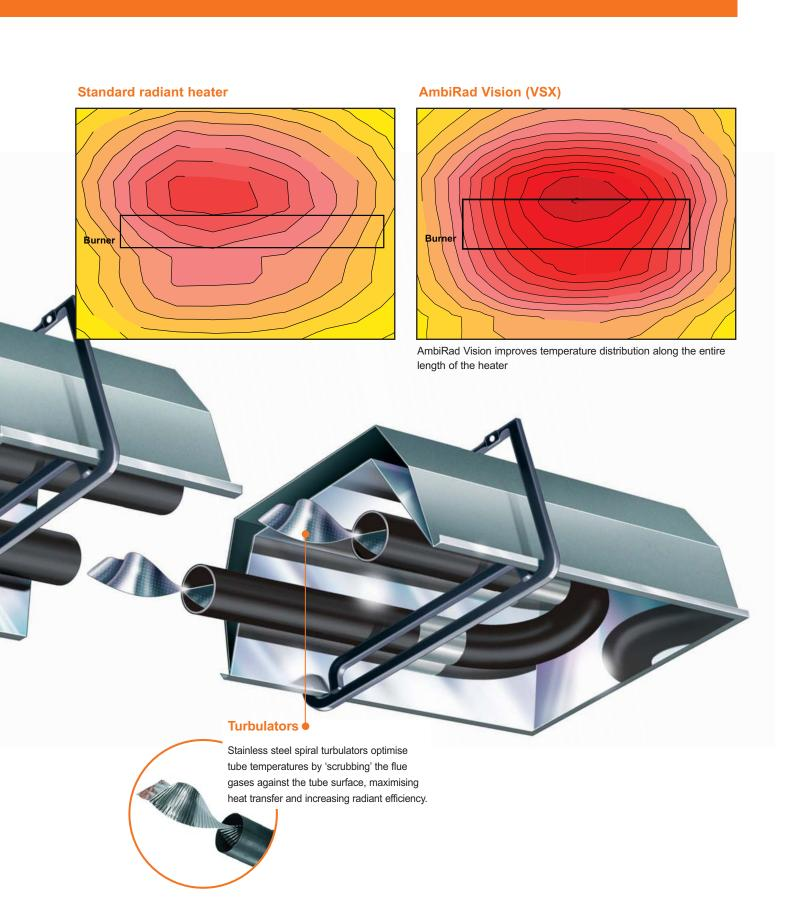
# **Specification**


### **VSX** model



CALCOAT® tubes – a high technology process that applies a tough, dense, highly emissive surface both inside and out that eliminates the need for painting. As a result CALCOAT® ensures a long lasting surface that will not rust or flake, protects welds and maintains the highest of emissivity factors throughout the

entire life of the heater.






# **Radiant Heating**

Working in the same way as the sun, radiant heat warms all solid objects and surfaces in its path through electromagnetic waves. Being mounted overhead, AmbiRad radiant heaters produce infrared heat that is directed downwards to low level by a reflector.

Infrared energy passes inertly through the air, dissipating as heat upon contact with people and surfaces thus creating a comfortable, all-round radiant warmth at lower air temperature. This reduces wasteful heating of empty space and makes substantial energy savings over conventional boiler and air systems.



# **Universal Application**

Radiant heating has traditionally been predominant in industrial and commercial buildings, especially where there are large, high bay areas or where there are a high number of air changes within the environment.

Vision has been developed with these markets in mind and with a view to making radiant heating truly competitive within new smaller industrial and commercial buildings.

Its application is universal including environments with high air change, frequently opened doors, or where there is a need for zonal heating in very large premises.

The highly efficient performance of Vision provides greatly reduced running costs and improved capital payback, setting new industry standards.



# **Vision Applications**

- · Aircraft hangars
- · Automotive workshops and showrooms
- Factories
- · Retail outlets
- · Sports arenas and halls
- Warehouses
- Workshops




## **Enhanced Capital Allowances (ECA)**

The Government's Enhanced Capital Allowance scheme actively encourages industry and commerce to reduce energy consumption by promoting the use of energy efficient equipment. With radiant efficiencies of above 60% and thermal efficiencies of up to 90% (reducing fossil fuel consumption) a significant number of Vision models are included on this list, in particular VSX models and all heaters in a herringbone configuration.



This symbol verifies that the product has been independently assessed and qualifies for the ECA scheme, an upfront tax relief enabling businesses that invest in energy-saving equipment to claim 100% first-year capital allowances against their taxable profits.



TECHNICAL DATA - All Models	
Gas supply	Connection 1/2 BSP internal thread
Electrical supply	230 volt 1 phase 50Hz
Current rating	1.0 amp max (inductive)
External fuse rating	3 amp external
Ignition	Electronic programme start up with spark ignition
Exhaust flue – twin wall diameter	127 mm (5")

Vision Standard U Tube Models (induced burner) VSUT & VSAUT

Note: All technical details shown relate to both the VSUT & VSAUT models except for clearance distances as indicated

TECHNICAL DATA											
Model		VS15UT4	VS15UT	VS20UT	VS25UT	VS30UT	VS35UT	VS40UT	VS45UT	VS50UT	
Nominal gross heat input	kW	15.8	15.0	19.5	23.5	29.5	36.0	40.0	44.0	48.0	
Nominal gas rate per burner	m³/h	1.5	1.4	1.9	2.3	2.8	3.4	3.8	4.2	4.6	
Dimensional & weight data											
Length	mm	2219	3417	4142	5066	6029	5709	5709	7471	7471	
Overall height	mm	260	240	240	240	240	260	260	260	260	
Overall width	mm	675	500	500	500	500	675	675	675	675	
Total installed weight	kg	41	43	50	60	70	92	92	121	121	
Recommended mounting height range For mounting heights above or below those specified contact AmbiRad Design Office										се	
Horizontal	m	4 to 5	4 to 5	4.5 to 7	5 to 8	5.5 to 9	6 to 10	6.5 to 11	7 to 12	7.5 to 13	
Inclined / wall mounted	m	3.5 to 4.5	3.5 to 4.5	3.5 to 5	4 to 5	4 to 6	4.5 to 6.5	5 to 7	5.5 to 8	6 to 9	
MINIMUM CLEARANCE DISTANCES TO CO	MBUSTIE	LE SURFAC	ES								
Model		VS15UT4	VS15UT	VS20UT	VS25UT	VS30UT	VS35UT	VS40UT	VS45UT	VS50UT	
Above reflector VS models with end caps	mm				A	All models 18	0				
Above reflector VSA models no end caps	mm				A	All models 28	0				
Above burner & fan assembly flued	mm				A	All models 50	0				
Beneath tubes	mm		1500		1700		2100				
To the sides	mm		900		1000 1100						
Horizontally from fan outlet unflued	mm	All models 1200									
End of the heater to the wall	mm				A	All models 50	0				

Vision Standard Heat Exchanger U 1	Tube N	lodels (forc	ed burner) \	/SX							
Model		VSX20UT	VSX25UT	VSX30UT	VSX35UT	VSX40UT	VSX45UT	VSX50UT			
Nominal gross heat input	kW	20.0	25.0	32.0	36.0	40.0	44.0	49.5			
Nominal gas rate per burner	m³/h	1.9	2.4	3.1	3.4	3.8	4.2	4.7			
Dimensional & weight data											
Length	mm		4047			5927		7692			
Overall height	mm				All models 450						
Overall width	mm		All models 746								
Total installed weight	kg		114			158		205			
Recommended mounting height range		For mounting h	eights above or	below those spe	ecified contact A	mbiRad Design	Office				
Horizontal	m	4.5 to 7	5 to 8	5.5 to 9	6 to 10	6.5 to 11	7 to 12	7.5 to 13			
Inclined / wall mounted	m	3.5 to 5	4 to 5	4 to 6	4.5 to 6.5	5 to 7	5.5 to 8	6 to 9			
MINIMUM CLEARANCE DISTANCES TO COME	BUSTIB	LE SURFACES									
Model		VSX20UT	VSX25UT	VSX30UT	VSX35UT	VSX40UT	VSX45UT	VSX50UT			
Above reflector	mm				All models 100						
Above burner & heat exchanger assembly	mm		All models 500								
Beneath tubes	mm		2300		2500						
To the sides	mm	All models 1300									
Horizontally from heat exchanger outlet unflued	mm	All models 1200									
End of the heater to the wall	mm				All models 700						

### Vision Standard Linear Models (forced burner) VSLF & VSALF

Note: All technical details shown relate to both the VSLF & VSALF models except for clearance distances as indicated

Model  Nominal gross heat input	kW	VS15LF	VS20LF	VS25LF	VS30LF	VS35LF	VS40LF	VS45LF	VICEOLE			
Nominal gross heat input	k\//					VOUCEI	VOTULI	VO4DLF	VS50LF			
	14 4	13.8	19.5	23.5	29.5	36.5	40.0	45.0	50.0			
Nominal gas rate per burner	m³/h	1.3	1.9	2.3	2.8	3.5	3.8	4.3	4.8			
Dimensional & weight data												
Standard length option Nominal m	etres	6	7	8	10.5	10.5	13.5	13.5	13.5			
Total installed standard length weight option	kg	43	49	53	72	103	126	126	126			
Extended length option Nominal n	netres	8	10.5	10.5	12.5	13.5	16	16	16			
Total installed extended length weight option	kg	53	72	72	84	126	147	147	147			
Overall height	mm				All mod	els 390						
Overall width	Overall width mm			315 470								
Recommended mounting height range		For heights above or below those specified contact AmbiRad Design Office										
Horizontal	m	4 to 5	5 to 7	5 to 7	5 to 9	5 to 11	5 to 11	6 to 12	7 to 13			
Inclined / wall mounted	m	3.5 to 4.5	4 to 5	4 to 5	4 to 6	4 to 7	4 to 7	5 to 8	6 to 9			
MINIMUM CLEARANCE DISTANCES TO COME	BUSTIB	LE SURFACI	ES									
Model		VS15LF	VS20LF	VS25LF	VS30LF	VS35LF	VS40LF	VS45LF	VS50LF			
Above reflector VSLF models with end caps	mm				All mod	els 150						
Above reflector VSALF models no end caps	mm	All models 280										
Above burner	mm				All mod	els 500						
Beneath tubes	1500 1700 2100											
To the sides	mm	All models 750										
Horizontally from heater outlet unflued	mm	All models 1200										
End of the heater to the wall	mm				All mod	els 500						

Vision Standard Linear Models (induced burner) VSLI, VSALI, VSLH & VSALH

Note: For all dimensional, weight and clearance details please refer to Vision Standard Linear Forced burner section detailed above

Model		VS15LI	VS20LI	VS25LI	VS30LI	VS35LI	VS40LI	VS45LI	VS50LI
Nominal gross heat input	kW	15.0	19.5	23.5	29.5	36.0	40.0	44.0	50.0
Nominal gas rate per burner	m³/h	1.4	1.9	2.3	2.8	3.4	3.8	4.2	4.8

Vision Standard Linear Models (induced burner) VSDL & VSADL

Note: For clearance details please refer to Vision Standard Linear Forced burner section detailed above

Model		VS15DL	VS20DL	VS25DL	VS30DL	VS35DL	VS40DL	VS45DL	VS50DL
Total nominal gross heat input both burners	kW	30.0	39.0	47.0	59.0	72.0	80.0	88.0	100.0
Total nominal gas rate both burners	m³/h	2.8	3.8	4.6	5.6	6.8	7.6	8.4	9.6
Dimensional & weight data									
Standard length option Nomi	nal metres	12	14	16	21	21	27	27	27
Total installed standard length weight option	kg	86	98	106	144	206	252	252	252
Extended length option Nomi	nal metres	16	21	21	25	27	32	32	32
Total installed extended length weight option	kg	106	144	144	168	252	294	294	294







West Midlands DY5 1QA United Kingdom

Telephone: 01384 489700 01384 489707 Facsimile:

Email: marketing@ambirad.co.uk Website: www.ambirad.co.uk

AmbiRad UK is a registered trademark of AmbiRad Limited. Because of continuous product innovation, Ambirad reserves the right to change product specification without due notice.



Telephone: +44(0) 141 887 0308 Facsimile: +44(0) 141 887 6823 Email: info@cleangreenheating.com